Quarterly Proxy Voting Report

30 June 2025



Proxy Voting Report

We report on our Proxy Voting activities on a quarterly basis as well as annually in keeping with our commitments to the UN PRI and the UK Stewardship Code.

Our voting policy is based on best practice and is updated at least annually. All votes are reviewed on a case-by-case basis.

As part of our commitment to both the UK Stewardship Code and the UN PRI we began proxy voting in November 2018 (using Glass Lewis as our proxy provider). Since this time we have voted at over **5,200** company meetings and actively engaged with over 400 companies on their resolutions. We have also worked closely with Glass Lewis to develop our own Voting Policy.

The following report shows how we have voted during the last quarter, including any shareholder proposals, as well as year to date voting activity. Bespoke reports are available upon request.

All figures come from Glass Lewis, our Proxy Voting service provider.

Our full Stewardship & Responsible Investment report can be found on our website, along with our voting policy.

For further information please contact either Lucy Ward or Aimee Roche on SRI@evelyn.com

woll as annually in keeping with our commitments to the LINEDDL and t

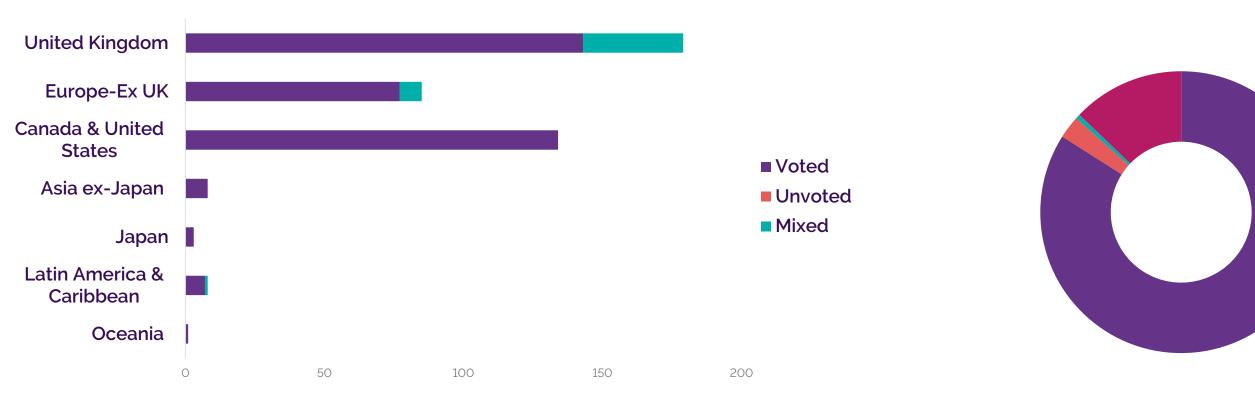




Proxy Voting – 3 months to 30 June 2025

Meetings by region and vote status

Management Proposals – Votes Cast



Votes vs Management

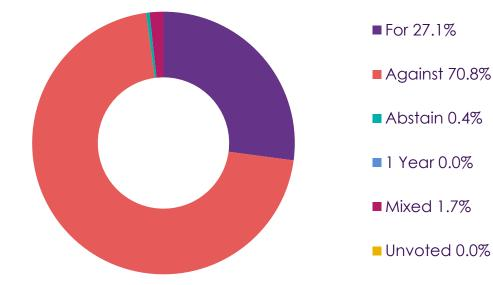
Proposal Category Type	With Management	Against Management	Unvoted	N/A	Mixed
Audit/Financials	884	0	0	0	138
Board Related	2750	113	0]	324
Capital Management	675	7	0	0	171
Changes to Company Statutes	205	0	0	0	37
Compensation	504	64	0	0	85
M&A	16	0	0	0	4
Meeting Administration	29	3	0	0	2
Other	50	0	0	0	20
SHP: Compensation	22	4	0	0]
SHP: Environment	45	2	0	0]
SHP: Governance	19	28	0]	1
SHP: Misc	6	1	0	0	0
SHP: Social	75	29	0	0	1
Total row	5280	251	0	2	785

Source: Glass Lewis

■ For 84.0% Against 2.6% Abstain 0.5% ■ 1 Year 0.0% ■ Mixed 12.9%

Unvoted 0.0%

Shareholder Proposals – Votes Cast



Votes vs Glass Lewis

Proposal Category Type	With Glass Lewis	Against Glass Lewis	Unvoted	N/A	Mixed
Audit/Financials	884	0	0	0	138
Board Related	2821	43	0	0	324
Capital Management	682	0	0	0	171
Changes to Company Statutes	204	1	0	0	37
Compensation	550	18	0	0	85
M&A	16	0	0	0	4
Meeting Administration	32	0	0	0	2
Other	50	0	0	0	20
SHP: Compensation	24	2	0	0	1
SHP: Environment	47	0	0	0	1
SHP: Governance	45	3	0	0	1
SHP: Misc	7	0	0	0	0
SHP: Social	102	2	0	0	1
Total row	5464	69	0	0	785

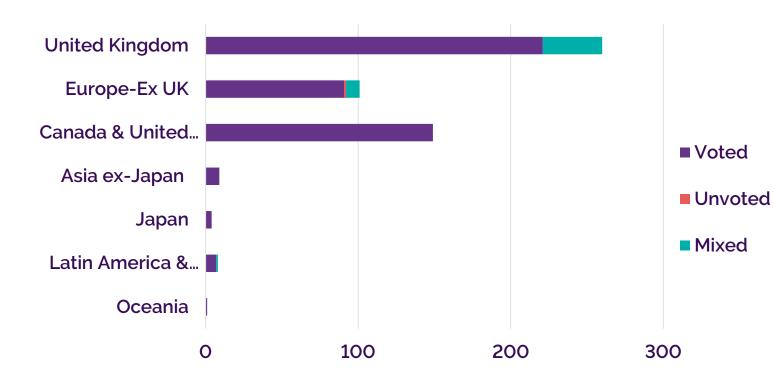


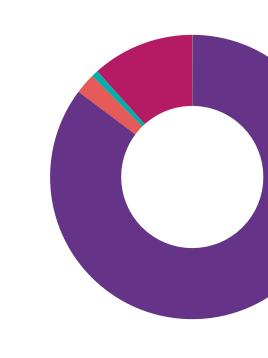


Proxy Voting – Year to 30 June 2025

Meetings by region and vote status

Management Proposals – Votes Cast



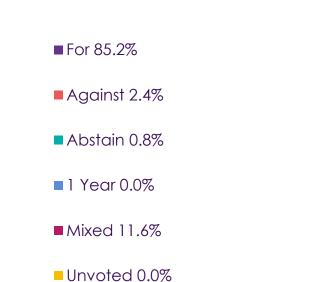


Votes vs Management

Proposal Category Type	With Management	Against Management	Unvoted	N/A	Mixed
Audit/Financials	1098	8	0	0	149
Board Related	3265	141	0]	351
Capital Management	857	7	0	0	181
Changes to Company Statutes	259	1	0	0	39
Compensation	596	70	0	0	95
M&A	32	0	0	0	5
Meeting Administration	29	3	0	0	2
Other	63	0	2	0	21
SHP: Compensation	22	4	0	0	1
SHP: Environment	47	2	0	0	1
SHP: Governance	56	39	0	1	1
SHP: Misc	10	3	0	0	0
SHP: Social	94	34	0	0	2
Total row	6428	312	2	2	848

Source: Glass Lewis

Shareholder Proposals – Votes Cast



■ For 24.3% Against 72.2% Abstain 1.9% 1 Year 0.0% ■ Mixed 1.6% Unvoted 0.0%

Votes vs Glass Lewis

Proposal Category Type	With Glass Lewis	Against Glass Lewis	Unvoted	N/A	
Audit/Financials	1104	2	0	0	
Board Related	3349	58	0	0	
Capital Management	863	1	0	0	
Changes to Company Statutes	257	3	0	0	
Compensation	646	20	0	0	
M&A	32	0	0	0	
Meeting Administration	32	0	0	0	
Other	63	0	2	0	
SHP: Compensation	24	2	0	0	
SHP: Environment	49	0	0	0	
SHP: Governance	89	7	0	0	
SHP: Misc	12]	0	0	
SHP: Social	126	2	0	0	
Total row	6646	96	2	0	

Mixed

149	
351	
181	
39	
95	
5	
2	
21	
1	
1	
1	
0	
2 848	



Important information

Investment does involve risk. The value of investments can go down as well as up. The investor may not receive back in total the original amount invested. Past performance is not a guide to future performance.

Please note this service is only available to eligible clients. This document contains information believed to be reliable but no guarantee, warranty or representation, express or implied, is given as to their accuracy or completeness. This is neither an offer nor a solicitation to buy or sell any investment referred to in this document. Evelyn Partners Investment Management documents may contain future statements which are based on our current opinions, expectations and projections. Evelyn Partners Investment Management does not undertake any obligation to update or revise any future statements. Actual results could differ materially from those anticipated. Appropriate advice should be taken before entering into transactions. No responsibility can be accepted for any loss arising from action taken or refrained from based on this publication. The officers, partners and employees of Evelyn Partners Investment Management, and affiliated companies and/or their officers, directors and employees may own or have positions in any investment mentioned herein or any investment related thereto and may trade in any such investment.

Evelyn Partners Investment Management LLP (EPIM).

Authorised and regulated in the UK by the Financial Conduct Authority (FCA registration number is 580531).

Ref:22064300



5

	Q1 2025 Vote Decision				
Issuer Name	For	Against	Abstain	Mixed	Unvoted
3i Group plc A.G. Barr plc	21			15	
Abbott Laboratories	13	1			
Aberdeen Group Plc Abrdn Asian Income Fund Limited	21 12				
Abrdn European Logistics Income Plc Abrdn UK Smaller Companies Growth Trust Plc	11				
Adidas AG	2 9	1			
Admiral Group Adobe Inc	23 30				
Advanced Medical Solutions Group	12				
AFC Energy Plc Agnico Eagle Mines Ltd	10				
AIA Group Limited	7	1			
Airbus SE Alexandria Real Estate Equities Inc.	17	2			
Alliance Witan Plc				19	
Allianz Technology Trust Plc Alnylam Pharmaceuticals Inc	14 7	1			
Alphabet Inc Amadeus IT Group S.A.	28 19	18			
Amazon.com Inc.	30	14			
American Tower Corp. American Water Works Co. Inc.	26 10				
Amphenol Corp.	9	1			
Angle Anglo American plc	21				
Anheuser-Busch InBev SA/NV	7	2			
Antofagasta plc Apax Global Alpha Limited	16	4			
Aptiv PLC. Arista Networks Inc	12	4			
Artemis UK Future Leaders Plc	4 15	4			
Ashtead Group plc Ashtead Technology Holdings Plc	16			8	
ASML Holding NV	16				
Astrazeneca plc AT&T, Inc.	12			25	
Atlas Copco AB	34	10			
AVI Japan Opportunity Trust Plc Aviva Plc	15 28			3	
BAE Systems plc Baillie Gifford China Growth Trust Plc	1.4			25	
Baillie Gifford Shin Nippon plc	14				
Baillie Gifford Worldwide Funds Plc	5 19				
Balfour Beatty plc Banco Santander S.A.	21				
Bank Of America Corp. Barclays plc	16 27	5			
Baytex Energy Corp	13				
BBGI Global Infrastructure S.A. Beazley Plc	25 21				
Beiersdorf AG	13	1		1	
Bellevue Healthcare Trust Plc Berkshire Hathaway Inc.	16 28	12			
BH Macro Ltd BioPharma Credit Plc	12			12	
BlackRock American Income Trust Plc	16				
Blackrock Inc. Blackrock Smaller Companies Trust Plc	20 13	2			
Blackrock World Mining Trust Plc	13				
Boeing Co. Boku Inc.	13	2			
Booking Holdings Inc	28				
BP plc Breedon Group plc.	24 19				
British American Tobacco Plc Brown & Brown, Inc.	21 15	1			
Brown Advisory Funds Plc	4	1			
Brunner Investment Trust plc Bunzl plc	13 19				
Burford Capital Limited	18				
Cadence Design Systems, Inc. Canadian Pacific Kansas City Limited	26 15	1			+
Capgemini CapitaLand Ascendas REIT	17	2			
Care REIT Plc	4 18				
Carrier Global Corp Cellnex Telecom S.A.	14 12	1			
Centrica plc	26	1			1
Cerillion PLC Charles Schwab Corp.	1 5				
Chelverton UK Dividend Trust Plc	2				
Chesnara plc Chevron Corp.	20 28	8			
Christian Dior SE Chubb Limited	14	6			
Citigroup Inc	31 15	4			
CK Hutchison Holdings Limited CME Group Inc	12	1			
Coats Group Plc	20	, i			1
Coca-Cola Co Colgate-Palmolive Co.	22 13	16			+
Conduit Holdings Limited				16	
ConvaTec Group Plc Creo Medical Group Plc	20 11	2			
CRH Plc Croda International plc	25 21				
CSX Corp.	12	2			
CT Private Equity Trust PIc CVC Income & Growth Limited	14				
Danaher Corp.	30				
Davide Campari DCI Advisors Limited	14	6			
Derwent London PIC	20 5				
Dodge & Cox Worldwide Funds Plc - U.S. Stock Fund	5	I			1

	Q1 2025 Vote Decision					
Issuer Name	For	Against	Abstain	Mixed	Unvoted	
Dover Corp. Dowlais Group plc	11	1				
Dunedin Income Growth Investment Trust plc	12					
Eaton Corporation plc Ecora Resources Plc	34 18					
Elmera Group ASA Empiric Student Property Plc	18 16					
Energean Plc	20					
Entain plc EOG Resources, Inc.	18 10					
Equinix, Inc.	10	2				
ESR-REIT Essilorluxottica	1					
European Assets Trust PIC	13					
European Opportunities Trust PIc European Smaller Companies Trust PIc	2			1		
Eurovestech plc Exor N.V.	3	2				
Exxon Mobil Corp.	14					
F&C Investment Trust PIc Fair Oaks Income Limited	10			16		
Fastenal Co. Fevertree Drinks Plc	11	1		17		
Fidelity European Trust plc	15			17		
Fisher (James) & Sons Flutter Entertainment Plc	18 20					
Foresight Solar Fund Limited	14	1				
Fortune Real Estate Investment Trust Franklin Global Trust Plc	1					
Freeport-McMoRan Inc	30					
Gamma Communications PIc GE Aerospace	18 9	4				
GE HealthCare Technologies Inc Genuit Group Plc	12	1				
Getlink SE	26					
Glencore plc Global Opportunities Trust Plc	17					
Golden Prospect Precious Metals Ltd	7					
Goldman Sachs Group, Inc. Greencoat Renewables PIc	32 13	8				
Greencoat UK Wind Plc	18			17		
Greggs plc GSK Plc	10			25		
Guinness Asset Management Funds PIc - Guinness Glo Haier Smart Home Co Ltd	3 40	4				
Haleon plc	22	4				
Hammerson plc Harworth Group Plc	17 20					
Heineken Holdings	10	1				
Heineken N.V Henderson High Income Trust plc	15 15					
Henderson International Income Trust plc Herc Holdings Inc	2 9					
Hermes Investment Funds PIc - Hermes Asia Ex-Japan	4					
Hgcapital Trust plc High Liner Foods Inc	16 15					
Hill & Smith PLC	19					
Hiscox Ltd Honeywell International Inc.	24 15					
Howden Joinery Group Plc	20			22		
HSBC Holdings plc Iberdrola S.A.	26			33		
ICG Enterprise Trust PIc Idex Corporation	16 10	2				
IMI plc	20	Z				
Impax Environmental Markets PIc Indivior PIc	15 17	2				
Informa PIc	22					
ING Groep N.V. Inland Zdp Plc	16					
Intel Corp.	14	3				
Interactive Brokers Group Inc Intercontinental Exchange Inc	22 13	2				
Intercontinental Hotels Group plc International Business Machines Corp.	20 15	1 2				
International Consolidated Airlines Group SA	27	۷				
International Paper Co. International Public Partnerships Limited	12	1				
Intertek Group plc	25	2				
Intuitive Surgical Inc Invesco Bond Income Plus Limited	14 15	2				
IP Group Plc ITV	19					
Jackson Financial Inc	11					
John Wood Group Plc Johnson & Johnson	13 13	2				
Johnson Service Group plc	15	<u> </u>		. .		
JPMorgan American Investment Trust PIc JPMorgan Chase & Co.	30	2		14		
JPMorgan Claverhouse Investment Trust Plc	16	_				
JPMorgan European Discovery Trust Plc JPMorgan Global Growth & Income Plc		 		4		
JPMorgan US Smaller Companies Investment Trust Plc Kerry Group Plc	17 22					
Keurig Dr Pepper Inc	11					
Kingspan Group Plc Kirby Corp.	24 5					
L`Oreal	25	_				
L3Harris Technologies Inc Lancashire Holdings Limited	14 20	1				
Law Debenture Corp plc				18		
Legal & General Group plc Life Science REIT Plc	15			25		
Lilly(Eli) & Co Lloyds Banking Group plc	7 25	1				
Lockheed Martin Corp.	12	2				
London Stock Exchange Group Lowe`s Cos., Inc.	14			23		
Lvmh Moet Hennessy Louis Vuitton SE	14			29		
M&G Plc				23		

import in classing sympleimport in classing sympl		Q1 2025 Vote Decision					
ni de gen par la	Issuer Name		Against			Unvoted	
and A serran Co., rs.13111 <th< td=""><td>Man Group Plc</td><td>22</td><td>2</td><td></td><td></td><td></td></th<>	Man Group Plc	22	2				
abs even properties32441base even properties12321base even properties14321base even properties14321base even properties1211base even properties1211	Marsh & McLennan Cos., Inc.	13	1				
main of the form3331marked a Costs1311marked a Costs1311marked a Costs1311marked a Costs1311marked a Costs1111marked	Mastercard Incorporated	32	6				
make during bodymake during bodymake during bodymake during bodymake during bodyMark Strandbard11111Mark Strandbard11111Mark Strandbard111111Mark Strandbard1111111Mark Strandbard111	McDonald`s Corp		3		10		
add halors in a constraint of a book model was and halo book was a	Merchants Trust plc	17	2				
alt was house not not was and any and any and any and any	Meta Platforms Inc	37					
AddedJobJobJobJobAdditional transmission11111Additional transmission11111Additional transmission11111Additional transmission111111Additional transmission1111111Additional transmission111<	Mid Wynd International Investment Trust plc	2					
AddP1P1P1P1P1Add Mark13P1P1P1Add Mark13P1P1P1 <t< td=""><td>Mobius Investment Trust PIC</td><td>12</td><td>,</td><td></td><td></td><td></td></t<>	Mobius Investment Trust PIC	12	,				
Adop: Statis1711Adop: Statis13Addp: metrors hat bit13Marker metrors hat bit13Wireling Control13Wireling Control14Wireling Control14Wireling Control14Wireling Control14Wireling Control14Wireling Control14Wireling Con	Mondi		6				
AGU IRE3Image Income Interface3Image Income Interface1Instruct Constant Key22111Instruct Constant Key21111Instruct Constant Key310111Instruct Constant Key310111Instruct Constant Key310111Instruct Constant Key310111Instruct Constant Key31111Instruct Constant Key31111Instruct Constant Key341111Instruct Constant Key341111Instruct Constant Key3411111Instruct Constant Key3411111Instruct Constant Key3411	Morgan Stanley		1		2		
Naccontrol26211Binder bar12Binder bar13Binder bar13Binder bar13Constructure bar13Constructure bar13Constructure bar13Constructure bar13Constructure bar13Constructure bar13Constructure bar14	MSCI Inc	15					
B. Arten Dest most perturbation of the sector of the se	Nasdaq Inc	26	2				
NetWirk Co. Description38101Net 10 Co. Net 10 Co. Net 10 Co.111Net 10 Co. Net 10 Co.1	NB Distressed Debt Investment Fund Ltd	9					
Next: A constraint of a sector of a se	Netflix Inc.	28	10				
Sadio Energy Inc Sadio Energy Inc Sadio Energy Inc Sadio Energy Inc Nom An electronic flow Pic Science 1 1 1 1 Nom An electronic flow Pic Science 12 2 1 1 Nom An electronic flow Pic Science 12 2 1 1 Construction Flow Pic Science 13 2 1 1 Construction Flow Pic Science 13 2 1 1 Construction Flow Pic Science 13 2 1 1 Science Flow Pic Science Flow Pic Science 13 2 1 1 Science Flow Pic Science	Next 15 Group plc.		1				
Nines pb 16 1 1 1 1 Nines pb 1 1 1 1 1 1 North Mount Park Loc 1 1 1 1 1 1 North Mount Park Loc 1 1 1 1 1 1 Softward Mount Park Loc 1 1 1 1 1 1 Chops Reversion Information Park Loc 1	Next plc. NextEra Energy Inc				26		
Soft American Incore Just Pic14-ISoft American Kores Just Pic34IOctobe Coope Pic324IOctobe Coope Pic14IISoft American Interface14IISoft American Interface14IISoft American Interface14IISoft American Interface14IISoft American Interface14IISoft American Interface13IISoft American Interface13IISoft American Interface13IISoft American Interface13IISoft American Interface13IISoft American Interface14IISoft American	Nichols plc Nippon Active Value Fund Plc	15	1				
NYSBA Cap 32 4 Image: state of the	North American Income Trust Plc Northrop Grumman Corp.		2				
Circipa. Benevacias Biostancias Theory Networks of Construct and Construction and Con	NVIDIA Corp Ocado Group Pic	32					
Tarnel Goog Proof E Gay UD.14———Start ID Goog Proof E Gay UD.302———Papel Co Is33————Papel Co Is32————Papel Co Is32—————Papel Co Is132—————Papel Co Is32——————Papel Co Is32——————————————————————————————==	Octopus Renewables Infrastructure Trust Plc	16					
Technic no.2 20 Page Control 10 10 10 Page Control 0 10 10 Page Control 12 1 10 Page Control 12 1 1 Page Control 12 1 1 1 Page Control 12 1 1 1 Page Control 12 1 1 1 Page Control 17 2 1 1 Page Control 11 1 2 1 Page Control 11 1 2 2 Page Contro </td <td>Partners Group Private Equity Ltd.</td> <td>14</td> <td>2</td> <td></td> <td></td> <td></td>	Partners Group Private Equity Ltd.	14	2				
Tenning Super Holding LIS I I IO Programments 13 2 I I Project Storp Statistication Inc. 12 2 I I Project Storp Statistication Inc. 12 2 I I Project Storp Statistication Inc. 12 I I I Project Storp Statistication Inc. 12 I I I Project Storp Statistication Inc. 17 2 I	Pearson plc	20					
Tige Inc. 13 2 Image Inc. Dig Mont Interaction Inc 12 1 Image Inc. Processid Description Interaction Inc 12 1 Image Inc. Processid Description Interaction Inc 12 Image Inc. Image Inc. Processid Description Interaction Inc. 13 Image Inc. Image Inc. Production Group p.c. 13 Image Inc. Image Inc. Image Inc. Production Inc. 14 Image Inc. Image Inc. Image Inc. Image Inc. Production Inc. 14 Image Inc. Image Inc. Image Inc. Image Inc. Production Inc. 14 Image Inc. I	Pershing Square Holdings Ltd		5		10		
Means Score Joseffer 74 1 Pool Score Joseffer 12 1 Pool Score Joseffer 14 1 1 Primary Head Information 17 2 1 Primary Head Information 17 2 1 Pool Score Joseffer 14 2 1 Pool Score Joseffer 26 1 1 Pool Score Joseffer 26 1 1 Recht Information Coop Information 16 1 1 Recht Information Coop Information 15 1 1 Recht Information Coop Information Coop Information 12 2 1 Recht Information Coop Information 12 1 1 1 Recht Information Coop Information 12 2 2 1 Recht Information Coop Information 12 <td>Pfizer Inc.</td> <td>15</td> <td>2</td> <td></td> <td></td> <td></td>	Pfizer Inc.	15	2				
Pader Capital Gabor Hencelds hut Pic 14 Primelon Group Line 13 13 18 18 Primelon Group Line 17 2 18 18 Primelon Group Line 14 1 18 18 Primelon Space 12 1 18 18 Primelon Space 22 1 18 18 Primelon Space 23 1 18 18 Reach Bancker Group Pic 24 20 18 18 Reach Bancker Group Pic 24 10 18 <td< td=""><td>Phoenix Group Holdings</td><td>24</td><td></td><td></td><td>1</td><td></td></td<>	Phoenix Group Holdings	24			1		
PHE Hold Group Limited 17 2 18 Michage Inc. 1 1 18 Michage Inc. 10 1 1 Provide Science 10 1 1 Provide Science 20 1 1 Rec: In Brockleer Group Pic 20 20 20 Rec: In Brockleer Group Pic 20 20 20 Rec: In Brockleer Group Pic 20 20 20 Rec: In Brockleer Group Pic 15 20 20 Rec: In Brockleer Group Pic 19 20 20 Rec: In Brockleer Group Pic 19 24 24 Rec: In Brockleer Group Pic 19 24 24 Rec: In Brockleer Group Pic 21 24 24 Rec: In Brockleer Group Pic 22 24 26 Rec: In Brockleer Group Pic 22 24 26 Rec: Rec: Rec: Rec: Rec: Rec: Rec: Rec:	Polar Capital Global Financials Trust Plc	16					
Production 14 1 1 1 Markenic Joc 22	PPHE Hotel Group Limited		2				
Physnino Sp.A. 10 1 Image: heads heads from the second	Prologis Inc		1		18		
Reach plc 20 20 REX Fro. 20 20 REX Fro. 20 20 REX Fro. 21 20 Repht Assue Investment Tourpic 15 24 RC Copital Forthers LC 24 24 REX Fro. 24 24 REX Fro. 22 24 REX Fro. 22 24 REX Fro. 22 24 REX Fro. 22 4 24 REX Fro. 23 24 24 REX Fro. 23 3 24 REX Fro. 23 4 24 REX Fro. 23 4 24 Sethorizer Fro. 23 24 2 Sethorizer Fro. 24 2	Prysmian S.p.A.	10	1				
REX.No. 20 Retrokit Initiop pic 11 20 Retrokit Initiop pic 15 21 Retrokit Initiop pic 19 24 RC Capital Partners (Instance) 1 24 RC Capital Partners (Instance) 24 1 RC Capital Partners (Instance) 24 1 RC Capital Partners (Instance) 24 1 RC Capital Partners (Instance) 20 4 1 RC Capital Partners (Instance) 20 4 1 RC Capital Partners (Instance) 20 4 1 Strong Structures 30 1 1 1 Strong Structures 20 4 2 1 Schenberger Links 24 2 2 1 Schenberger Links 24 2 2 1 Schenberger Links	Reach plc	20	2				
Restore PIC 15 1 Right R Stuurs Investment Total pic 1 24 Right R Stuurs Investment Total pic 1 24 Right R Stuurs Investment Total pic 24 15 Right R Stuurs Investment Total pic 24 15 Right R Stuurs Investment Total pic 24 15 Right R Stuurs Investment Total pic Stute Pic Stup Pic Stute Pic	RELX PIC				20		
Right & Busels investment Tust pic 1 24 RT Clopical Partners pic 15 24 RT Clopical Partners pic 24 15 Rober Technologies Inc 22 15 Rober Technologies Inc 20 15 Rober Technologies Inc 20 16 Rober Technologies Inc 20 16 Rober Technologies Inc 20 17 Rober Technologies Inc 20 17 Rober Technologies Inc 20 1 Rober Technologies Inc 39 1 1 Rober Technologies Inc 39 1 1 Safestorce Inc 30 4 28 Safestorce Inc 9 28 13 Safestorce Inc 9 36 28 Schnoling Incur Limited 7 36 28 Schnoling Incur Limited 11 36 28 Schnoling Incur Limited 12 36 28 Schnoling Incur Limited 12 28 28 <td>Restore PIC</td> <td>15</td> <td></td> <td></td> <td></td> <td></td>	Restore PIC	15					
RIT Capital Partners pic 15 ROLE Acyce Molings Pic 24 Roper Technologies Inc. 22 Royal Bank Of Canada 17 8 Royal Bank Of Canada 17 8 Royal Bank Of Canada 13 1 Royal Bank Of Canada 30 1 Royal Bank Of Canada 30 1 Royal Bank Of Canada 30 1 Staff Global Inc. 20 4 Staff Global Inc. 20 4 Staff Global Inc. 12 3 Staff Global Inc. 12 3 Staff Global Inc. 12 3 Staff Global Inc. 13 1 Staff Global Inc. 24 2 1 Schedel Inc. 13 1 1 Schedel Inc. 14 2 1 <tr< td=""><td>Rights & Issues Investment Trust plc</td><td>19 1</td><td></td><td></td><td></td><td></td></tr<>	Rights & Issues Investment Trust plc	19 1					
Roper Technologies Inc. 22 Rovid Roich (Canodo 17 8 RVE Gank Of Canodo 13 1	RIT Capital Partners plc						
Royal Bark Of Conada 17 8 Image: Conada of	Rolls-Royce Holdings Plc Roper Technologies Inc						
RWE AG 39 1 Image: Constraint of the second sec	Rotork plc Royal Bank Of Canada		8				
Safetaro A. 30	RTX Corp RWE AG		1				
Salesforce Inc 12 3 Sanofi 9 28 28 28	S&P Global Inc Safran SA		4				
Sop SE 9 1 13 Schlehallion fund Limited 24 2 36 Schlehallion fund Limited 34 2 36 Schlehallion fund Limited 36 36 36 Schroider Asian Total Return Investment Company plc 14 36 36 Schroider Asian Total Return Investment Congle 14 56 36 Schroider Asian Total Return Investment Congle 14 56 56 Schroider Asian Total Return Investment Congle 14 56 56 Schroider Asian Total Return Investment Congle 14 56 <	Salesforce Inc Sanofi		3		28		
Schlumberger Ltd. 24 2 36 Schreider Electric SE 36 36 Schroder Asian Total Return Investment Company plc 14 36 Schroder Asian Total Return Investment Company plc 14 56 Schroder Asian Total Return Investment Copic 14 56 Schroder Asian Total Return Investment Copic 14 56 Segrid Plc 22 56 ServiceNow Inc 11 4 56 Shell Plc 17 56 22 Shell Plc 13 1 56 SigmaRoc Plc 13 1 56 SigmaRoc Plc 22 56 56 Sonthoustment Tust Plc 18 56 56 Sonthousting RET Plc. 13 56 56 Sontranse Ret Estate 4 56 56 Sontranse Ret Estate Finance Limited 16 57 56 Sontranse Ret Estate Finance Limited 17 57 57 57 Standord Chardreid plc 27	Sap SE Schiehallion Fund Limited	9					
Schröder Asian Total Return Investment Company plc 14 Schröders 20 <	Schlumberger Ltd. Schneider Electric SE	24	2				
Scotlish American Investment Co plc 14 Segro Plc 22 Shaftesbury Capital Plc 17 Shaftesbury Capital Plc 17 22 Sher Winc 17 22 Sher Winc 17 22 Sher Winc 14 SigmaRoc Pic 13 1 SigmaRoc Pic 13 1 Simith & Nephew pic 18 SmithRock pic 15 Song Group Corporation 13 Spitify Technology S.A. 14 2 Standard Chartered pic 13 Standard Chartered pic 14 2 Standard Chartered pic 14 2	Schroder Asian Total Return Investment Company plc						
ServiceNow Inc 11 4 Shaffesbury Capital PIc 17 22 22 Sheri PIc 14 22 22 Sherwin-Williams Co. 14 1 22 Simma Sco. 14 1 1 Simith & Nephew plc 22 1 1 Smith & Nephew plc 22 1 1 Smith Kinson Investment Trust Plc 18 1 1 Sondial Housing REIT Plc. 15 1 1 Songer Enterprises Inc 4 1 1 1 Spoirty Technology S.A. 14 2 23 1 Spoirty Technology S.A. 14 2 23 1 Standord Charlered plc 19 1 1 1 Standord Charlered plc 14 2 1 1 Standord Charlered plc 14 2 1 1 1 Standord Charlered plc 14 1 1 1 1 1	Scottish American Investment Co plc	14					
Shell Plc 14 22 Sherwin-Williams Co. 14 1 SigmaRoc Plc 13 1 Smith & Nephew plc 22 1 Smith & Nephew plc 22 1 Smith & Nephew plc 18 1 Smith & Nephew plc 18 1 Smith & Nephew plc 11 1 Smith & Nephew plc 12 1 Smith & Nephew plc 13 1 Smith & Nephew plc 13 1 Social Housing REIT Plc. 15 1 Song Group Corporation 13 1 Spitax Group Plc 23 1 Spotify Technology S.A. 14 2 1 Standard Chartered plc 19 1 1 Standard Chartered plc 14 2 1 1 Stryker Corp. 32 14 2 1 Stryker Corp. 32 1 1 1 Stryker Corp. 14 2 1 1 1 Subiodal Income & Growth Trust plc 14 2 <td>ServiceNow Inc</td> <td>11</td> <td>4</td> <td></td> <td></td> <td></td>	ServiceNow Inc	11	4				
SigmaRoc PIc 13 1 Smith & Nephew plc 22 1 Smiths & Nephew plc 18 1 Smithson Investment Trust PIc 18 1 Smuffit WestRock plc 21 1 Social Housing REIT PIc. 15 1 Somero Enterprises Inc 4 1 Song Group Corporation 13 1 Spirax Group PIc 14 2 Spotify Technology S.A. 14 2 Standard Chartered plc 19 1 Standard Chartered plc 27 1 Standard Chartered plc 14 2 Standard Chartered plc 12 2 Stryker Corp. 32 1 Standard Chartered plc 14 1 Stryker Corp. 32 1 Stryker Corp. 32 1 Starboot Income & Growth Trust plc 14 1 Subsea 7 S.A. 12 2 1 Supermarket Income REIT plc 1 1 1 Taylor Wimpey 1 20 1	Shell Plc				22		
Smithson Investment Trust PIC1818Smuthson Investment Trust PIC2116Social Housing REIT PIC.1516Somero Enterprises Inc416Sony Group Corporation1323Spirax Group PIC142Spotify Technology S.A.142St. James's Place PIc1916Standard Chartered pIc2716Standard Chartered pIc3217Standard Chartered pIc3216Styker Corp.3216Stasser 7 S.A.122Subsea 7 S.A.122Subsea 7 S.A.1310Supermarket Income REIT pIc1116Supermarket Income REIT plc1116Taylor Wimpey2020	SigmaRoc Plc	13			1		
Social Housing REIT PIc.1516Somero Enterprises Inc411Sony Group Corporation13131Spirax Group PIc13231Spotify Technology S.A.1421St. James's Place PIc1911Standard Chartered pIc2711Starwood European Real Estate Finance Limited1011Styker Corp.321411Stobel Income & Growth Trust pIc14211Subsea 7 S.A.12211Supermarket Income REIT pIc1111Taylor Wimpey41201Taylor Wimpey202011	Smithson Investment Trust PIC	18					
Sony Group Corporation131323Spirax Group Plc14223Spotify Technology S.A.14223St. James's Place Plc191010Standard Chartered plc271010Starwood European Real Estate Finance Limited101010Styker Corp.321410Styker Corp.321410Stysea 7 S.A.12214Subsea 7 S.A.12214Supermarket Income ReII plc111010Supermarket Income REII plc11010Caiwan Semiconductor Manufacturing41010Taiwan Semiconductor Manufacturing21010Telecom Italia S.p.A.21010	Social Housing REIT PIC.	15					
Spotify Technology S.A.142142St. James's Place Plc191010Standard Chartered plc271010Starwood European Real Estate Finance Limited101010Stryker Corp.321010Stryker Corp.321010Stoldal Income & Growth Trust plc141010Subsea 7 S.A.12210Sumitomo Metal Mining Co. Ltd.131010Supermarket Income REIT plc11010Taylor Wimpey11010Telecom Italia S.p.A.21010	Sony Group Corporation						
Standard Chartered plc27Image: constraint of the state s	Spotify Technology S.A.		2		23		
Stryker Corp.32Image: Construction of the second sec	Standard Chartered plc	27					
Subsea 7 S.A.122Image: Constraint of the systemSumitomo Metal Mining Co. Ltd.13Image: Constraint of the systemImage: Constraint of the systemSupermarket Income REIT plc1Image: Constraint of the systemImage: Constraint of the systemTaiwan Semiconductor Manufacturing4Image: Constraint of the systemImage: Constraint of the systemTaylor WimpeyImage: Constraint of the system2Image: Constraint of the systemTelecom Italia S.p.A.2Image: Constraint of the systemImage: Constraint of the system	Stryker Corp.	32					
Supermarket Income REIT plc1Image: Constraint of the systemTaiwan Semiconductor Manufacturing466Taylor Wimpey6620Telecom Italia S.p.A.266	Subsea 7 S.A.	12	2				
Taylor Wimpey20Telecom Italia S.p.A.2	Sumitomo Metal Mining Co. Ltd. Supermarket Income REIT plc	1					
Telecom Italia S.p.A. 2	Taiwan Semiconductor Manufacturing Taylor Wimpey				20		
	Telecom Italia S.p.A. Temple Bar Investment Trust plc						

Issuer Name	Q1 2025 Vote Decision					
	For	Against	Abstain	Mixed	Unvoted	
Tencent Holdings Ltd.	6	2				
Tesco plc				23		
Texas Instruments Inc.	14					
The Mercantile Investment Trust PIc				14		
The Renewables Infrastructure Group Limited				16		
Thermo Fisher Scientific Inc.	26	4				
Tikehau Capital	16					
TJX Companies, Inc.	24					
TotalEnergies SE	15	1		16		
Toyota Motor Corporation	14					
Tritax Big Box Reit Plc				17		
Twilio Inc	8					
Umicore	11					
Unilever plc				19		
Unite Group plc.	23					
Unitedhealth Group Inc	20	6				
Urban Logistics REIT PIC	2					
Veolia Environnement S.A.	42	4				
Veralto Corp	8					
Verizon Communications Inc	12	3				
VH Global Energy Infrastructure PIc	16					
Vietnam Enterprise Investments	9	1				
Vinci	28					
Vistry Group Plc	19					
Walmart Inc	32	12				
Warpaint London PIc	11					
Waste Management, Inc.	11					
Waters Corp.	26					
Weir Group plc	24					
Wheaton Precious Metals Corp	11					
Whitbread plc				22		
Williams Cos Inc	13					
Woodside Energy Group Ltd	5	1				
Zoetis Inc	30					
(blank)						